
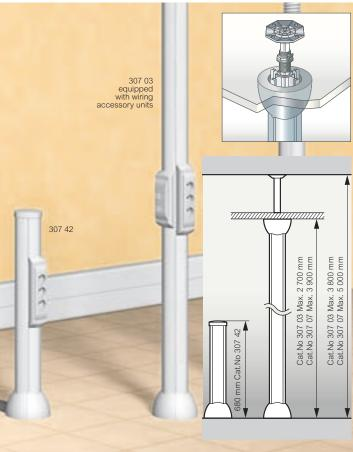
DLP columns and mini-column 4 compartments





- For vertical distribution of currents with the cable inlets of high and low current cables in separate conduits
 Power supply from the ceiling and/or the floor
 To be equipped with wiring accessory units

Pack Cat.Nos		Cat.Nos	Movable column to be equipped	
			Comprising: • An aluminium base, length 2 m, 4 compartments • A Ø60 mm flexible sheath, capacity 4 x Ø20, length 2 m • 1 foot, 12 kg, size Ø400 mm • 4 white PVC covers Power supply from ceiling via a flexible sheath Radius of movement of the column in relation to power supply point: 1.5 m Fixing in false ceiling which must not be more than	
	1	307 00	3 m high Height 2,00 m	

Pack	Cat.Nos Columns and mini-column to be equipped			
		Comprising: • An aluminium base • An adjustable height telescopic pole for installation between the false ceiling and the ceiling (length 1.1 m) • 2 fixing bases with protective covers • 4 white PVC covers		
		4 compartment columns		
1	307 03			
1	307 07	Can be adapted to a ceiling height 3.8 m Height 3.90 m Can be adapted to a ceiling height of 5 m		
		Mini-column		
		Mini-column to be equipped Comprising: • An aluminium base with 4 compartments • A fixing base with protective cover • 4 aluminium covers • An end cover		

· An end cover 307 42 Height 68 cm







wiring accessories for DLP columns and mini-column

DLP columns and mini-column

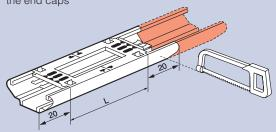
307 13



Pack	Cat.Nos	Self-assembly wiring accessory units	
		For equipping the column with wiring accessories Equipment to be provided for fitting the wiring accessories: • 1 wiring accessory support unit, length 2 m to be cut to length (see opposite) • Wiring accessory support(s) • 2 end caps	
		Unit	
18 ⁽¹⁾	307 13	For mounting 60 mm fixing centres wiring accessories, Lexic and Mosaic Supplied with cable clamp Length 2 m	
10	307 14	Set of 2 end caps for above unit	
		Mosaic supports Clip-on supports which can be fitted side by side For use with screw or automatic connection Mosaic sockets for trunking systems and columns with straight or or sloping screw recesses (see p. 562-563) Supplied with finishing plate	
20	109 22	2 modules	
5	109 32	3 modules	
20	109 42	4 modules	
10	109 62	6 modules	
10	109 82	8 modules	
10	109 13	60 mm fixing centres wiring accessories support 1-gang	
		Legrand Lexic support	

■ Self-assembly wiring accessory units

To equip your columns, use a wiring accessory support unit Work out how many sockets you need to install, choose one or more wiring accessory supports and use the table below to calculate the length of unit you need Allow an additional 20 mm of each end of the unit for fitting



Range	Number of modules or positions	Cat.No of the wiring accessory support	Length L ⁽¹⁾ of the required unit
60 mm	1 gang	1 x 109 13	113 mm
fixing	2 gang	2 x 109 13	243 mm
centres wiring	3 gang	3 x 109 13	373 mm
accessories	4 gang	4 x 109 13	503 mm
Lexic	3 modules	1 x 109 35	175 mm
	2 modules (1 gang)	1 x 109 22	104 mm
	2 x 2 modules	2 x 109 22	224 mm
	3 x 2 modules	3 x 109 22	344 mm
	4 x 2 modules	4 x 109 22	464 mm
	3 modules	1 x 109 32	127 mm
Mosaic	4 modules (2 gang)	1 x 109 42	149 mm
	2 x 4 modules	2 x 109 42	314 mm
	6 modules (3 gang)	1 x 109 62	194 mm
	2 x 6 modules	2 x 109 62	404 mm
	8 modules (4 gang)	1 x 109 82	239 mm
	2 x 8 modules	2 x 109 82	494 mm

(1) Length excluding dimensions of 2 x 20 mm end caps

■ Mounting wiring accessory on modular boxes



The aluminium unit with separation is suitable for current separation and connection on 4 sides





Clip on Mosaic Add the finishing plate and the end caps

For 3 modules

109 35



NT 104 870 232/01

